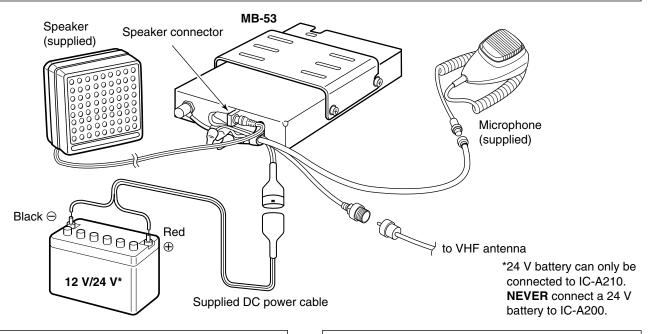


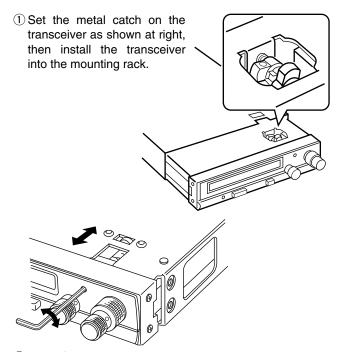
Thank you for purchasing the MB-53 MOBILE MOUNTING BRACKET. The MB-53 is designed for mounting the IC-A200 or IC-A210 VHF AIR BAND TRANSCEIVER in a vehicle. A speaker, microphone and DC cable are supplied with the MB-53.

Please read these instructions thoroughly for the best results.

## **CONNECTIONS**

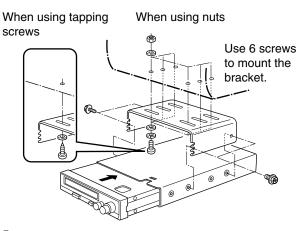


## **INSTALLATION**

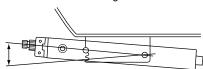


- ② Use a 3/32 inch wench to attach the transceiver to the MB-53.
  - Clockwise rotation installs the transceiver into the rack.
  - DO NOT overtignten the metal catch.

## **MOUNTING**



- ① Mounting the MB-53 to a convenient location in a vehicle where it:
  - can support the weight of the transceiver.
  - does not interfere with the operation of the vehicle.
  - does not interfere with air bags.



2 Adjust the angle for good readability of the display.

Icom, Icom Inc. and the  $\stackrel{\circ}{\text{ICOM}}$  logo are registered trademarks of Icom Incorporated (Japan) in the United States, the United Kingdom, Germany, France, Spain, Russia and/or other countries.

## Icom Inc.